## EXTERNAL PRESSURE RELIEF VALVES

### 1/4"NPT ~ 1" NPT

Designed for installation in stationary ASME applications such as bulk plant, skid tanks, underground and above ground containers, as the primary pressure relief valve.

NOTE: This valve and all working parts are to be installed outside the container. Therefore, to ensure proper operation of the valve, the valve must be protected from damage and inspections performed as prescribed by Marshall Excelsior.



#### FEATURES .

- · Brass construction for LP-Gas application
- · Compact design to fit any application
- · Stainless steel spring
- Specially designed internal components to increase flow at discharge
- Custom start-to-discharge settings available upon request
- Non-adjustable, tamper resistant design

	MEX	73-F V E 43	1/230
5	Container	Seal	Start-to- Discharge

Part No.	Container Connection	Seal Material *	Start-to- Discharge Setting PSIG	OAL	Wrench Hex	Flow Capacity SCFM/Air ** UL @ 120% Set Pressure	Application	Accessories	
MEV25/60	1/4" MNPT	Nitrile	60 PSIG	1-59/64"	7/8"	_	LPG		
MEV25/250	1/4" MNPT	Nitrile	250 PSIG	1-59/64"	7/8"	-	LPG	MEP173	
MEV25/312	1/4" MNPT	Nitrile	312 PSIG	1-59/64"	7/8"	_	LPG	Pipeaway Adapter	
MEV25/375	1/4" MNPT	Nitrile	375 PSIG	1-59/64"	7/8"	-	LPG		
MEV50/250	1/2" MNPT	Nitrile	250 PSIG	2-1/2"	1-1/8"	200	LPG		
MEV50/375	1/2" MNPT	Nitrile	375 PSIG	2-1/2"	1-1/8"	-	LPG	MEP174	
MEV75/250	3/4" MNPT	Nitrile	250 PSIG	2-21/32"	1-1/8"	_	LPG	Pipeaway Adapter	
MEV75/312	3/4" MNPT	Nitrile	312 PSIG	2-21/32"	1-1/8"	_	LPG		
MEV75/375	3/4" MNPT	Nitrile	375 PSIG	2-21/32"	1-1/8"		LPG		
MEVS-PVE431B/250	3/4" MNPT	Nitrile	250 PSIG	3-21/64"	1-3/4"	1,740	LPG	MEPS-431	
MEVS-PVE431/250	1" MNPT	Nitrile	250 PSIG	4"	1-3/4"	1,740	LPG	Pipeaway Adapter	

Note: Per NFPA Code #58, Table 5.9.2.6 (2017 Edition) area shown is for UL or ASME flow rating, which ever is greater



<sup>\*</sup> FKM and FFKM options available. Not UL Listed

<sup>\*\*</sup> Flow rates are shown for bare relief valves, pipeaways will reduce flow

# **EXTERNAL PRESSURE RELIEF VALVES**

# 1-1/4" & 2-1/2" NPT

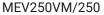


MEP170







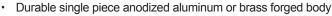




**MEV125 Series** - Designed for use with large LPG & NH3 storage containers as a primary pressure relief valve on ASME above and below ground bulk plant installations. All working components are external to the container connection away from possible product contaminants. Compatible with 1-1/4" FNPT multiple head units including ME902S-16, ME903S-16 & ME904S-16 Series Mini Quad-Port Manifolds.

**MEV250 Series** - Designed for use with storage containers as a primary pressure relief valve on ASME above and below ground installations. All working components and external to the container connection away from possible product contaminants. Compatible with all standard LPG pressure vessels with NPT couplings.

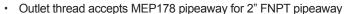
### FEATURES\_











Includes plastic weather cap for relief valve outlet



**MEP250** 

							Suitable	Application		
Part No.	STD/PSIG	Seal Material <sup>(3)</sup>	Container Connection	OAL	Wrench Hex	Flow Capacity SCFM/AIR <sup>(1)</sup> UL @ 120% set pressure	for tanks w/ surface area up to: <sup>(2)</sup>	LPG	NH <sub>3</sub>	Accessories
MEV125B/250	250 PSIG	Nitrile	1-1/4" MNPT	10-1/2"	2-11/16"	6,330	340 Sq. Ft.	YES	NO	
MEV125B/265	265 PSIG	Nitrile	1-1/4" MNPT	10-1/2"	2-11/16"	6,545	350 Sq. Ft.	YES	NO	MEV125-109 Replacement
MEV125BVM/250	250 PSIG	FKM	1-1/4" MNPT	10-1/2"	2-11/16"	6,330	340 Sq. Ft.	YES	NO	Сар
MEV125BVM/265	265 PSIG	FKM	1-1/4" MNPT	10-1/2"	2-11/16"	6,545	350 Sq. Ft.	YES	NO	MEP178
MEV125/250	250 PSIG	Nitrile	1-1/4" MNPT	10-1/2"	2-11/16"	6,330	340 Sq. Ft.	NO	YES	Pipeaway Adapter
MEV125/265	265 PSIG	Nitrile	1-1/4" MNPT	10-1/2"	2-11/16"	6,545	350 Sq. Ft.	NO	YES	MEP123
MEV125VM/250	250 PSIG	FKM	1-1/4" MNPT	10-1/2"	2-11/16"	6,330	340 Sq. Ft.	YES	NO	Installation / Removal Tool
MEV125VM/265	265 PSIG	FKM	1-1/4" MNPT	10-1/2"	2-11/16"	6,545	350 Sq. Ft.	YES	NO	
MEV250VM/250	250 PSIG	FKM	2-1/2" MNPT	10-1/2"	4-1/8"	10,333	610 Sq Ft.	YES	NO	MEP170
MEV250CN/250	250 PSIG	Nitrile	2-1/2" MNPT	10-1/2"	4-1/8"	10,333	610 Sq Ft.	YES	YES	Relief Valve Adapter
MEV250VM/265	265 PSIG	FKM	2-1/2" MNPT	10-1/2"	4-1/8"	10,948	655 Sq Ft.	YES	NO	MEP250 Installation/
MEV250CN/265	265 PSIG	Nitrile	2-1/2" MNPT	10-1/2"	4-1/8"	10,948	655 Sq Ft.	YES	YES	Removal Tool

<sup>(1)</sup> Flow rates shown are for bare relief valves, pipaways will reduce flow rates.

<sup>(3)</sup> For FFKM seal materials add "K" after the prefix part number - i.e. MEV125K/250



<sup>(2)</sup> Per NFPA Code #58, Table 5.9.2.6 (2017 Edition) area shown is for UL or ASME flow rating, whichever is larger.

# HYDROSTATIC PRESSURE RELIEF VALVES

Designed to protect piping and shutoff valves from over pressure situations where liquid LP-Gas or NH, has the potential to be trapped. These relief valves provide pressure relief at or in excess of the stated pressure setting, protecting against line or plumbing system failures.

NOTE: NFPA #58 states, "Hydrostatic relief valves designed to relieve the hydrostatic pressure that can develop in sections of liquid piping between closed shutoff valves shall have pressure settings not less than 400 psig or more than 500 psig unless installed in systems designed to operate above 350 psig. Hydrostatic relief valves for use in systems designed to operate above 350 psig shall have settings not less than 110 percent or more than 125 percent of the system design pressure."

**MEH225SS** 

#### FEATURES.

- · Compact design to fit any application
- · Stainless steel spring
- Non-adjustable, tamper resistant design
- Stainless steel models rated for LP-Gas & NH.
- Specially designed internal components to increase flow at discharge



MEH25





	Dody	Cool	Start-to-	Inlat					Accessory	
Part No.	Body Material	Seal Material	Discharge Setting PSIG	Inlet MNPT	А	B C D		Pipeaway Adapter		
MEH225	Brass	Nitrile	440	1/4"	1-1/16"	13/16"	1/4"	9/16" Hex	_	
MEH225SS/350	Stainless Steel	Nitrile	350****	1/4"	1-1/16"	13/16"	1/4"	9/16" Hex	_	] D
MEH225SS/400	Stainless Steel	Nitrile	400	1/4"	1-1/16"	13/16"	1/4"	9/16" Hex	_	
MEH225SS	Stainless Steel	Nitrile	440	1/4"	1-1/16"	13/16"	1/4"	9/16" Hex	_	
MEH25/450	Brass	Nitrile	450	1/4"	1-59/64"	1-43/64"	1/4"	7/8" Hex	MEP173*	
MEH25K/450	Brass	FFKM	450	1/4"	1-59/64"	1-43/64"	1/4"	7/8" Hex	MEP173*	
MEH25V/450	Brass	FKM	450	1/4"	1-59/64"	1-43/64"	1/4"	7/8" Hex	MEP173*	
MEH50/460	Brass	Nitrile	460	1/2"	2-1/2"	2-1/8"	3/8"	1-1/8" Hex	MEP174**	
MEH75/460	Brass	Nitrile	460	3/4"	2-21/32"	2-5/32"	1/2"	1-1/8" Hex	MEP174**	
MEJ602H***	Brass	Nitrile	440	1/4"	_	_	_	_	_	





Replacement

Protective Cap

for Part No.

MEV250 Series

Cap

Height

1"

1"

1/2"

Cap ID

1.75"

2.25"

2.625" 3.974

Part No.

### UNIVERSAL RELIEF VALVE COVERS

These protective caps are made of durable, fade resistant vinyl. All relief valves must have a protective cap to keep debris and water out of the valve.



MEH501

Part No.	Cap ID	Cap Height	Replacement Protective Cap for Part No.
MEH501437	.437"	3/8"	MEH225 MEH225SS Series
MEH501812	.812"	1"	MEH25/450
MEH501-1.062	1.062"	3/4"	MEH50/460 MEH75/460
MEH501-1.5	1.50"	1"	_

3	for Part No.	
3/8"	MEH225 MEH225SS Series	MEH501-1.75
1"	MEH25/450	MEH501-2.25
3/4"	MEH50/460 MEH75/460	MEH501-2.625
1"	_	MEV250-013*

<sup>\*</sup> With Lanyard



<sup>\* 1/4&</sup>quot; FNPT Outlet; \*\* 1/2" FNPT Outlet; \*\*\* Factory Installed Vent Valve, \*\*\*\* Special Applications